

SURFACE MOUNT SCHOTTKY BARRIER

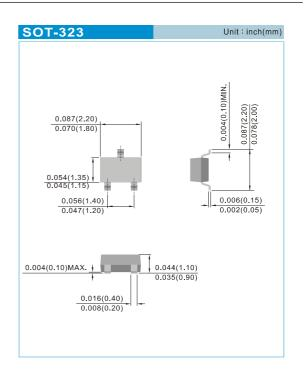
VOLTAGE 30 Volt CURRENT 0.2 Ampere

FEATURES

- · Low turn-on voltage
- · Fast switching
- PN Junction Guard Ring for Transient and ESD Protection.
- Lead free in compliance with EU RoHS 2011/65/EU directive
- Green molding compound as per IEC61249 Std. . (Halogen Free)

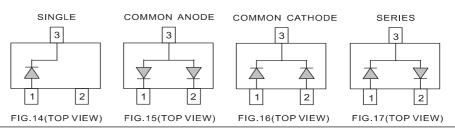
MECHANICAL DATA

- Case: SOT-323, Plastic
- Terminals: Solderable per MIL-STD-750, Method 2026
- Approx. Weight: 0.0002 ounces, 0.005 grams



MAXIMUM RATINGS AND ELECTRICAL CHARACTERISTICS (TA=25°C unless otherwise noted)

PARAMETER		SYMBOL	BAT54W	BAT54AW	BAT54CW	BAT54SW	UNITS
Peak Repetitive Reverse Voltage		VRRM	30			V	
Maximum Average Forward Current		IF(AV)	0.2			А	
Peak Forward Surge Current, 1s		IFSM	0.6			А	
Maximum Instantaneous Forward Voltage	IF=1mA IF=100mA	VF	0.32 0.6			V	
Power Dissipation		Po		2	00		mW
Maximum DC Reverse Current at Rated DC Blocking Voltage@VR=25V		l _R	2			μА	
Junction Capacitance : at VR=1V		Сл	10			pF	
Thermal Resistance, Junction to Ambient		RөJA	635			°C/ W	
Operating Junction and Storage Temper Range	erature	TJ, TSTG	-55 to +125			°C	
Circuit Figure			Single	Common Anode	Common Cathode	Series	





TYPICAL CHARACTERISTIC CURVES

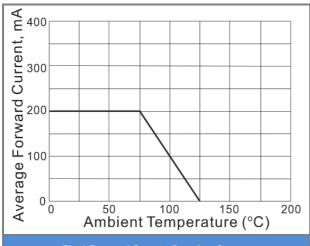


Fig.1 Forward Current Derating Curve

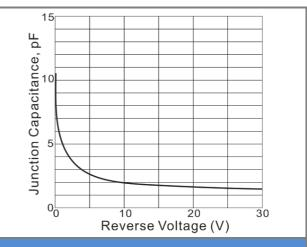


Fig.2 Typical Junction Capacitance

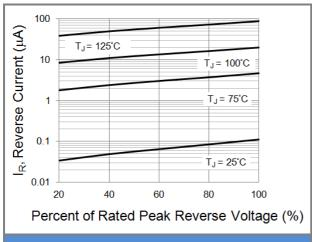


Fig.3 Typical Reverse Characteristics

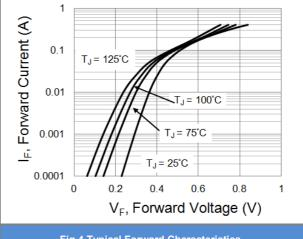


Fig.4 Typical Forward Characteristics

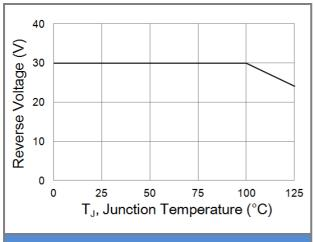


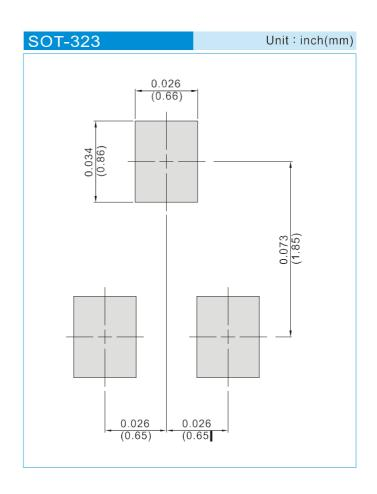
Fig.5 Operating Temperature Derating Curve



Product and Packing Information

Part No.	Package Type	Packing Type	Marking
BAT54W	SOT-323	3K pcs / 7" reel	L4
BAT54W	SOT-323	12K pcs / 13" reel	L4
BAT54AW	SOT-323	3K pcs / 7" reel	L42
BAT54AW	SOT-323	12K pcs / 13" reel	L42
BAT54CW	SOT-323	3K pcs / 7" reel	L43
BAT54CW	SOT-323	12K pcs / 13" reel	L43
BAT54SW	SOT-323	3K pcs / 7" reel	L44
BAT54SW	SOT-323	12K pcs / 13" reel	L44

Mounting Pad Layout



September 21,2016 BAT54W_SERIES-REV.10S PAGE . 3



Disclaimer

- Reproducing and modifying information of the document is prohibited without permission from Panjit International Inc..
- Panjit International Inc. reserves the rights to make changes of the content herein the document anytime without notification. Please refer to our website for the latest document.
- Panjit International Inc. disclaims any and all liability arising out of the application or use of any product including damages incidentally and consequentially occurred.
- Panjit International Inc. does not assume any and all implied warranties, including warranties
 of fitness for particular purpose, non-infringement and merchantability.
- Applications shown on the herein document are examples of standard use and operation.
 Customers are responsible in comprehending the suitable use in particular applications.
 Panjit International Inc. makes no representation or warranty that such applications will be suitable for the specified use without further testing or modification.
- The products shown herein are not designed and authorized for equipments requiring high level of reliability or relating to human life and for any applications concerning life-saving or life-sustaining, such as medical instruments, transportation equipment, aerospace machinery et cetera. Customers using or selling these products for use in such applications do so at their own risk and agree to fully indemnify Panjit International Inc. for any damages resulting from such improper use or sale.
- Since Panjit uses lot number as the tracking base, please provide the lot number for tracking when complaining.

September 21,2016 BAT54W_SERIES-REV.10S PAGE . 4