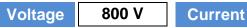


KBJB1008

Glass Passivated Low Profile Bridge Rectifier



Features

- Glass passivated chip junction
- Thin single in-line package
- High surge current capability

Mechanical Data

- Case : KBJB Package
- Molding compound meets UL 94 V-0 flammability Rating, RoHS-compliant, Halogen free
- Terminals : Tin plated leads , Solderable per J-STD-002 and JESD22-B102
- Approx. Weight : 2.5519 grams

Application

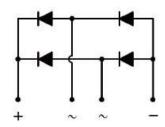
- Slim Adapter Power
- Game Console Power
- TV Power

Key Parameters			
Parameter	Value		
V _{RRM}	800V		
I _F (AV)	10A		
I _{FSM}	220A		
IR	5uA		
TJ max.	150°C		
Package	KBJB		



<u>KBJB</u>







Maximum Ratings and Thermal Characteristics (T_A = 25 °C unless otherwise noted)

PARAMETER	SYMBOL	LIMIT	UNITS	
Maximum Repetitive Peak Reverse Voltage		V _{RRM}	800	V
Maximum RMS Voltage		Vrms	560	V
Maximum DC Blocking Voltage		V _{DC}	800	V
Maximum Average Forward Current	With heatsink		10	
	Without heatsink	F(AV)	3.2	A
Peak Forward Surge Current : 8.3 ms Single Half Sine-Wave Superimposed On Rated Load	@ T _A = 25 °C		220	
	@ T _A = 125 °C	IFSM	176	A
Peak Forward Surge Current : 1.0 ms Single Half Sine-Wave Superimposed On Rated Load	@ T _A = 25 °C		440	
	@ T _A = 125 °C	I _{FSM}	352	A
I^2 t rating for fusing (t = 8.3ms)		l ² t	200.9	A ² S
Typical Junction Capacitance Measured at 1 MHZ And Applied $V_R = 4$	V	CJ	70	pF
		RθJA	13	
Typical Thermal Resistance (Note1)	Rejl	5	°C/W	
		R _{θJC}	2	
Operating junction and storage temperature range		TJ, TSTG	-55~150	°C
Mounting torque @ Recommend torque:5Kg.cm		Tor	8	Kg.cm

Electrical Characteristics (T_A = 25 °C unless otherwise noted)

PARAMETER	SYMBOL	TEST CONDITION	MIN.	TYP.	MAX.	UNITS
Forward Voltage	VF	I⊧ = 5 A, TJ = 25 °C	-	-	1.0	V
Reverse Current	I _R	V _R = 800 V, T _J = 25 °C	-	-	5	•
		V _R = 800 V,T _J = 125 °C	-	-	100	uA

NOTES :

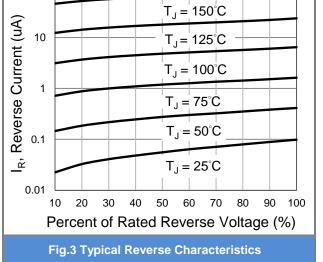
1. Device mounted on 75mm * 45mm * 5.5mm Aluminum Plate Heatsink.

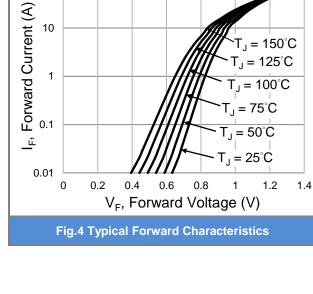




160 C_J, Junction Capacitance (pF) 15 I_F, Forward Current (A) 120 10 80 5 40 0 0 0 15 30 45 60 75 90 105 120 135 150 40 60 80 100 120 140 160 180 200 0 20 T_C, Case Temperature (°C) V_R, Reverse Bias Voltage (V) Fig.1 Forward Current Derating Curve Fig.2 Typical Junction Capacitance 100 100 T_J = 150°C 10 T_J= 125°C _ = 150°C T_J = 100°C T_J = 125°C 1

TYPICAL CHARACTERISTIC CURVES



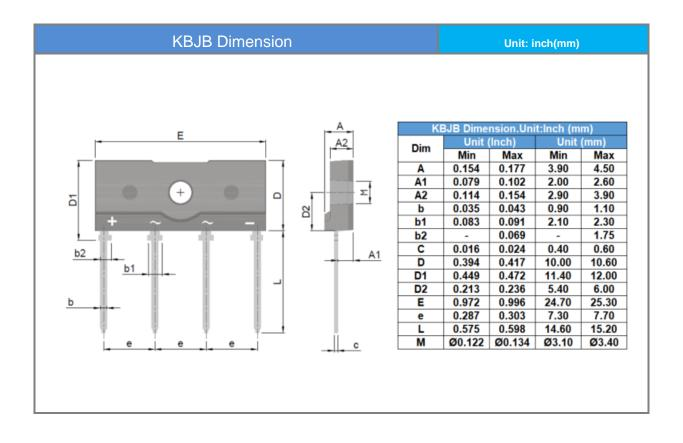




Product and Packing Information

Part No.	Package Type	Packing Type	Marking
KBJB1008	KBJB	20 pcs / tube	KBJB1008

Packaging Information





Disclaimer

- Reproducing and modifying information of the document is prohibited without permission from Panjit International Inc..
- Panjit International Inc. reserves the rights to make changes of the content herein the document anytime without notification. Please refer to our website for the latest document.
- Panjit International Inc. disclaims any and all liability arising out of the application or use of any product including damages incidentally and consequentially occurred.
- Panjit International Inc. does not assume any and all implied warranties, including warranties of fitness for particular purpose, non-infringement and merchantability.
- Applications shown on the herein document are examples of standard use and operation. Customers are responsible in comprehending the suitable use in particular applications. Panjit International Inc. makes no representation or warranty that such applications will be suitable for the specified use without further testing or modification.
- The products shown herein are not designed and authorized for equipments requiring high level of reliability or relating to human life and for any applications concerning life-saving or life-sustaining, such as medical instruments, transportation equipment, aerospace machinery et cetera. Customers using or selling these products for use in such applications do so at their own risk and agree to fully indemnify Panjit International Inc. for any damages resulting from such improper use or sale.
- Since Panjit uses lot number as the tracking base, please provide the lot number for tracking when complaining.