

EXTREME LOW VF SCHOTTKY BARRIER RECTIFIER

2 A

SOD-323HE

- - Voltage 20-40 V Current

Features

- Ultra low forward voltage drop, low power loss
- Fast switching speed
- Surface mount package
- Lead free in compliance with EU RoHS 2.0 Green molding compound as per IEC 61249 standard

Applications

- Low voltage rectification
- Reverse polarity protection
- Low power consumption applications

Mechanical Data

- Case: Molded plastic, SOD-323HE
- Terminals: Solderable per MIL-STD-750, Method 2026
- Approx. Weight: 0.0002 ounces, 0.005 grams

Maximum Ratings (T _A = 25 °C unless otherwise noted	(k					
PARAMETER	SYMBOL	SBA220CH	SBA230CH	SBA240CH	UNIT	
Maximum repetitive peak reverse voltage	Vrrm	20	30	40	V	
Maximum rms voltage	Vrms	14	21	28	V	
Maximum dc blocking voltage	V _R	20	30	40	V	
Maximum average forward rectified current	IF(AV)	2				
Peak forward surge current: 8.3ms single half sine- wave Superimposed on rated load	I _{FSM}	20				
Typical thermal resistance	$R_{\theta JC}$ ⁽¹⁾	50				
	$R_{\theta JA}$ ⁽²⁾	300				
Operating junction temperature range	TJ	-55 to +150				
Storage temperature range	Тѕтс	-55 to +150				

Electrical Characteristics

DADAMETED		NDITION	SBA220CH		SBA230CH		SBA240CH			
PARAMETER	SYMBOL	TEST CONDITION		TYP.	MAX.	TYP.	MAX.	TYP.	MAX.	UNIT
Forward voltage	VF	I⊧ = 10mA	TJ =25 °C	0.21	-	0.21	-	0.22	-	V
		I⊧ = 0.5A		0.33	-	0.34	-	0.37	-	
		IF = 2A		-	0.46	-	0.49	-	0.53	
		I⊧ = 10mA	T 405.00	0.09	-	0.09	-	0.1	-	
		I _F = 0.5A T _J =125 °C	0.24	-	0.26	-	0.27	-	V	
Reverse current		V _R = 10V		14	-	9	-	7.4	-	μΑ
		$V_R = 20V$	TJ=25°C	-	100	25	-	9.6	-	
		$V_R = 30V$		-	-	-	100	16	-	
	I _R ⁽³⁾	$I_{R}^{(3)}$ $V_{R} = 40V$		-	-	-	-	-	100	
	$V_{R} = 20V$ $V_{R} = 30V$ $V_{R} = 40V$		6.1	-	3.7	-	2.3	-		
		$V_R = 30V$	TJ =125 ℃	-	-	9.6	-	3.5	-	mA
		$V_R = 40V$		-	-	-	-	5.6	-	

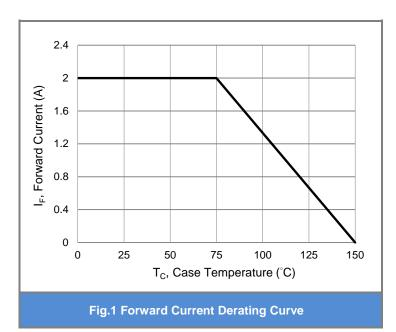
Note : 1. Mounted on a FR4 PCB, single-sided copper, with 100cm² copper pad area.

2. Mounted on a FR4 PCB, single-sided copper, mini pad.

3. Short duration pulse test used to minimize self-heating effect.



TYPICAL CHARACTERISTIC CURVES



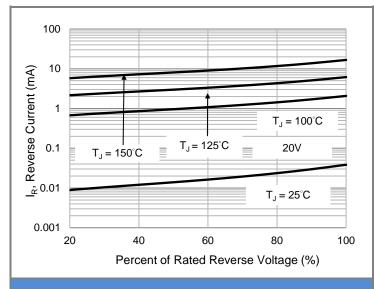
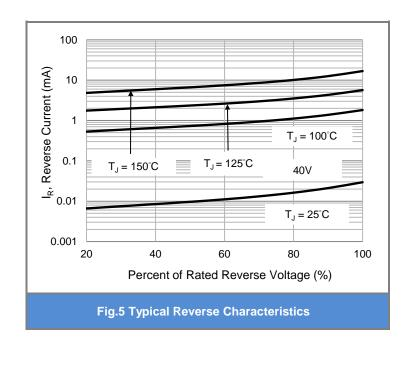
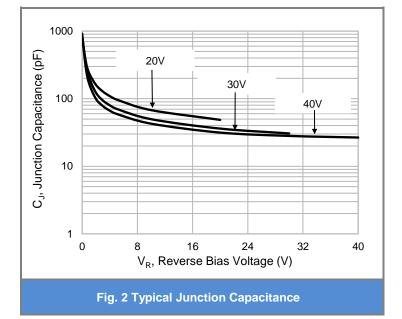


Fig.3 Typical Reverse Characteristics





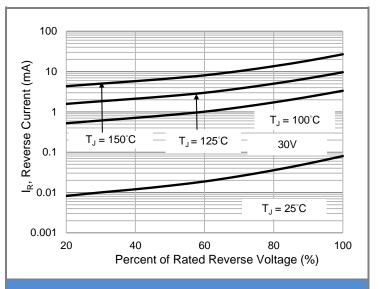
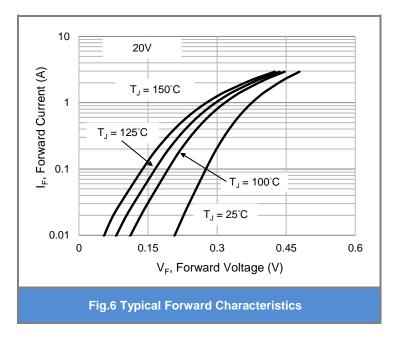


Fig.4 Typical Reverse Characteristics





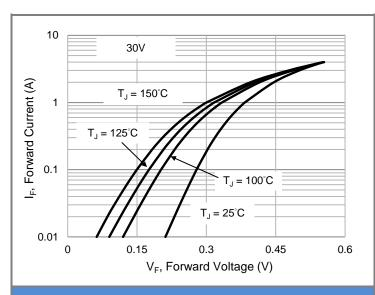
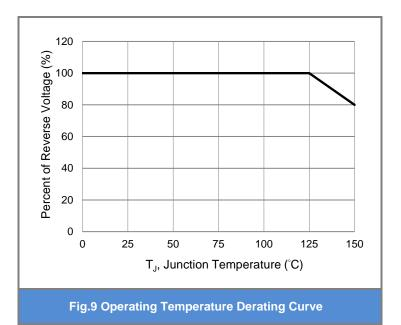


Fig.7 Typical Forward Characteristics



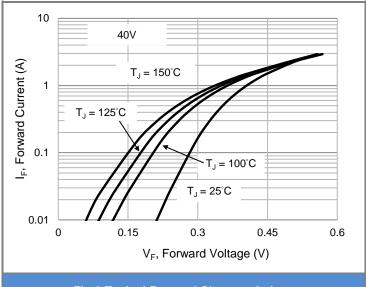


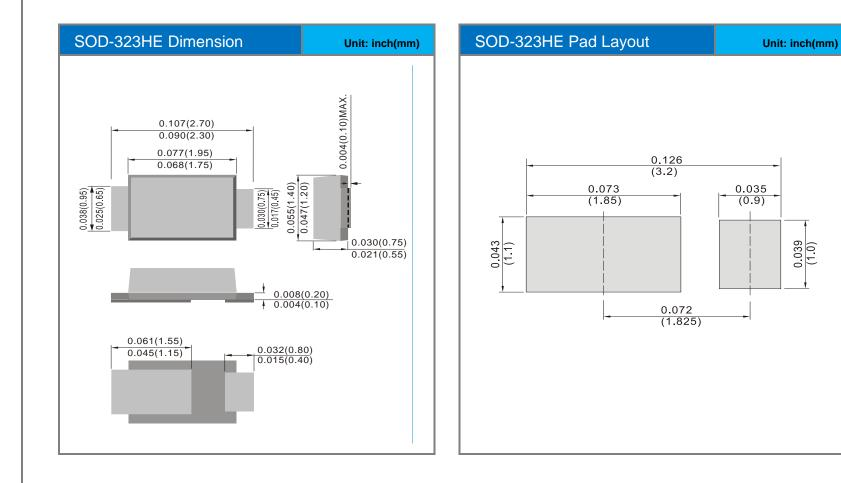
Fig.8 Typical Forward Characteristics



Product and Packing Information

Part No.	Package Type	Packing Type	Marking
SBA220CH	SOD-323HE	5K pcs / 7" reel	E7
SBA230CH	SOD-323HE	5K pcs / 7" reel	F7
SBA240CH	SOD-323HE	5K pcs / 7" reel	H7

Packaging Information & Mounting Pad Layout



0.039 (1.0)



Disclaimer

- Reproducing and modifying information of the document is prohibited without permission from Panjit International Inc..
- Panjit International Inc. reserves the rights to make changes of the content herein the document anytime without notification. Please refer to our website for the latest document.
- Panjit International Inc. disclaims any and all liability arising out of the application or use of any product including damages incidentally and consequentially occurred.
- Panjit International Inc. does not assume any and all implied warranties, including warranties of fitness for particular purpose, non-infringement and merchantability.
- Applications shown on the herein document are examples of standard use and operation. Customers are responsible in comprehending the suitable use in particular applications. Panjit International Inc. makes no representation or warranty that such applications will be suitable for the specified use without further testing or modification.
- The products shown herein are not designed and authorized for equipments requiring high level of reliability or relating to human life and for any applications concerning life-saving or life-sustaining, such as medical instruments, transportation equipment, aerospace machinery et cetera. Customers using or selling these products for use in such applications do so at their own risk and agree to fully indemnify Panjit International Inc. for any damages resulting from such improper use or sale.
- Since Panjit uses lot number as the tracking base, please provide the lot number for tracking when complaining.