

#### LOW VF SCHOTTKY RECTIFIER

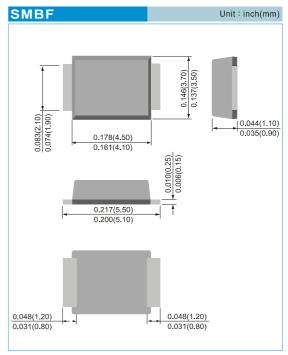
VOLTAGE 40 Volt CURRENT 5 Ampere

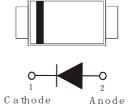
#### **FEATURES**

- Plastic package has Underwriters Laboratory Flammability Classification 94V-O utilizing
  - Flame Retardant Expoxy Molding Compound
- Ultra Thin Profile Package for Space Constrained Utilization
- Package suitable for Automated Handling
- Lead free in compliance with EU RoHS 2011/65/EU directive
- Green molding compound as per IEC61249 Std. . (Halogen Free)

#### **MECHANICAL DATA**

- · Case : SMBF, Plastic
- Terminals : Solderable per MIL-STD-750, Method 2026
- · Polarity: Color band denotes cathode end
- Weight: 0.0018 ounces, 0.05 grams





### MAXIMUM RATINGS (TA=25°C unless otherwise noted)

PARAMETER	SYMBOL	VALUE	UNITS	
Recurrent Peak Reverse Voltage	V <sub>RRM</sub>	40	V	
RMS Voltage	V <sub>RMS</sub>	28	V	
DC Blocking Voltage	V <sub>R</sub>	40	V	
Average Forward Rectified Current	I <sub>F(AV)</sub>	5	А	
Peak Forward Surge Current:8.3ms single half sine-wave superimposed on rated load	I <sub>FSM</sub>	100	А	
Typical Thermal Resistance , Junction to Ambient (Note 2) Junction to Lead (Note 1)	$R_{_{ heta JA}} \ R_{_{ heta JL}}$	135 19	°C/W	
Typical Junction Capacitance at VR=4V, f=1MHz	C	430	pF	
Operating Junction Temperature and Storage Temperature Range	T <sub>J</sub> ,T <sub>STG</sub>	-55 to +150	°C	

#### NOTES

- 1. Mounted on FR-4 PCB, single-sided copper, with 100cm² copper pad area.
- 2. Mounted on FR-4 PCB single-sided copper, mini pad.

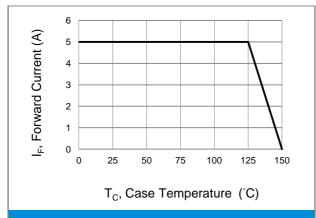


## ELECTRICAL CHARACTERISTICS (Ta=25°C unless otherwise noted)

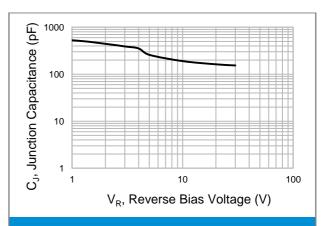
PARAMETER	SYMBOL	TEST CONDITIONS		MIN.	TYP.	MAX.	UNIT
Break down voltage	VBR	I R=1mA	T <sub>A</sub> =25°C	40	-	-	V
Instantaneous forward voltage	VF	I F=1A I F=2.5A I F=5A	T <sub>A</sub> =25°C	-	0.35 0.39 0.44	- - 0.46	V
			T <sub>A</sub> =125°C	-	0.22 0.28 0.36	- - -	V
Reverse current	IR	VR=32V	T <sub>A</sub> =25°C	-	32	-	μΑ
		VR=40V	T <sub>A</sub> =25°C T <sub>A</sub> =125°C	-	- 60	100 -	uA mA

March 22,2016 SK54BLF-REV.01S PAGE . 2





**Fig.1 Forward Current Derating Curve** 



**Fig.2 Typical Junction Capacitance** 

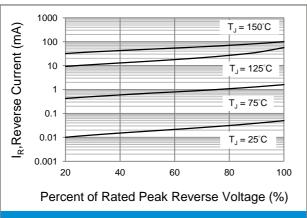


Fig.3 Typical Reverse Characteristics

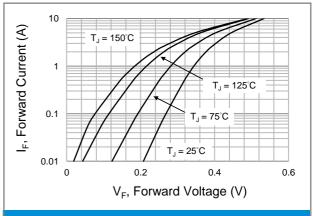
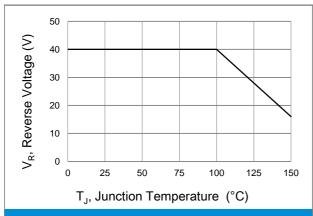


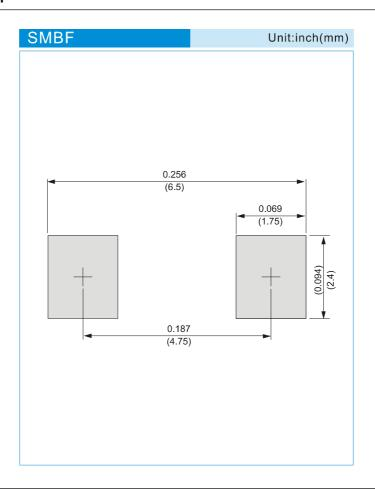
Fig.4 Typical Forward Characteristics



**Fig.5 Operating Temperature Derating Curve** 



#### MOUNTING PAD LAYOUT



#### ORDER INFORMATION

• Packing information

T/R - 5K per 13" plastic Reel

March 22,2016 SK54BLF-REV.01S PAGE . 4



## **Disclaimer**

- Reproducing and modifying information of the document is prohibited without permission from Panjit International Inc..
- Panjit International Inc. reserves the rights to make changes of the content herein the document anytime without notification. Please refer to our website for the latest document.
- Panjit International Inc. disclaims any and all liability arising out of the application or use of any product including damages incidentally and consequentially occurred.
- Panjit International Inc. does not assume any and all implied warranties, including warranties
  of fitness for particular purpose, non-infringement and merchantability.
- Applications shown on the herein document are examples of standard use and operation.
   Customers are responsible in comprehending the suitable use in particular applications.
   Panjit International Inc. makes no representation or warranty that such applications will be suitable for the specified use without further testing or modification.
- The products shown herein are not designed and authorized for equipments requiring high level of reliability or relating to human life and for any applications concerning life-saving or life-sustaining, such as medical instruments, transportation equipment, aerospace machinery et cetera. Customers using or selling these products for use in such applications do so at their own risk and agree to fully indemnify Panjit International Inc. for any damages resulting from such improper use or sale.
- Since Panjit uses lot number as the tracking base, please provide the lot number for tracking when complaining.

March 22,2016 SK54BLF-REV.01S PAGE . 5