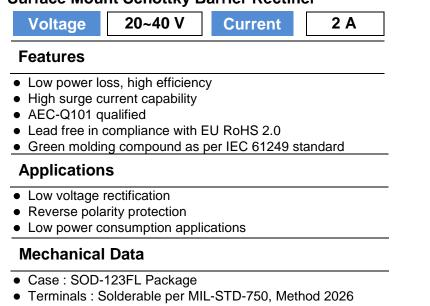
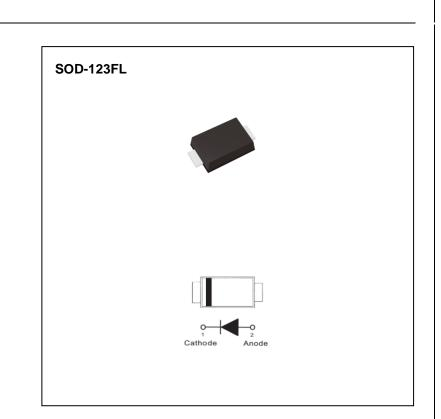


Surface Mount Schottky Barrier Rectifier



• Approx. Weight : 0.0006 ounces, 0.017 grams



Maximum Ratings ($T_A = 25^{\circ}C$ unless otherwise noted)

PARAMETER	SYMBOL	SS2020FL-AU	SS2030FL-AU	SS2040FL-AU	UNIT	
Maximum Repetitive Peak Reverse Voltage	Vrrm	20	30	40	V	
Maximum Rms Voltage	V _{RMS}	14	21	28	V	
Maximum DC Blocking Voltage	VR	20	30	40	V	
Maximum Average Forward Rectified Current	IF(AV)	2				
Peak Forward Surge Current : 8.3ms Single Half Sine- Wave Superimposed On Rated Load	IFSM	50				
Typical Junction Capacitance Measured at 1 MHZ And Applied $V_R = 4 V$	CJ	100			pF	
(Note 1) Typical Thermal Resistance	R _{0JA}	200				
(Note 2)	Rejc	32				
Operating Junction Temperature Range	TJ	-55 to +150			°C	
Storage Temperature Range	T _{STG}	-55 to +150			°C	



Electrical Characteristics

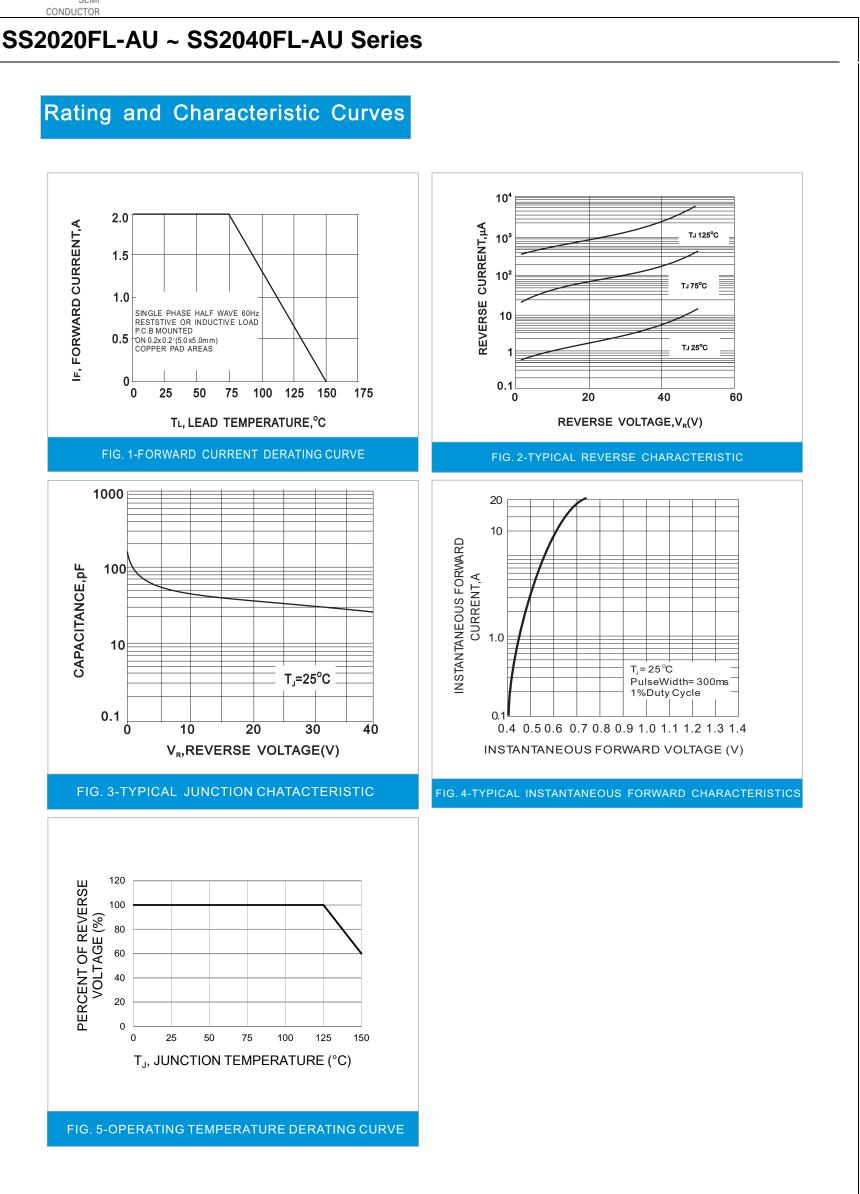
DADAMETED		TEST CONDITION		SS2020FL-AU		SS2030FL-AU		SS2040FL-AU		
PARAMETER	SYMBOL			TYP.	MAX.	TYP.	MAX.	TYP.	MAX.	UNIT
Forward Voltage		I _F = 1A	TJ =25 ℃	0.41	-	0.41	-	0.41	-	v
		IF = 2A		-	0.5	-	0.5	-	0.5	
	Vf	I _F = 1A	TJ =125 ℃	0.32	-	0.32	-	0.32	-	
		I _F = 2A		0.41	-	0.41	-	0.41	-	
Reverse Current ^(Note 3)	IR	V _R = 10V	Tj=25°C	2	-	2	-	2	-	uA
		$V_R = 20V$		-	100	3	-	3	-	
		$V_R = 30V$		-	-	-	100	7	-	
		$V_R = 40V$		-	-	-	-	-	100	
		$V_R = 20V$	TJ =125 ℃	3	-	3	-	3	-	mA
		$V_R = 30V$		-	-	5	-	5	-	
		$V_R = 40V$		-	-	-	-	6.5	-	

Note : 1. Mounted on a FR4 PCB, single-sided copper, mini pad.

2. Mounted on a FR4 PCB, single-sided copper, with 100cm² copper pad area.

3. Short duration pulse test used to minimize self-heating effect.



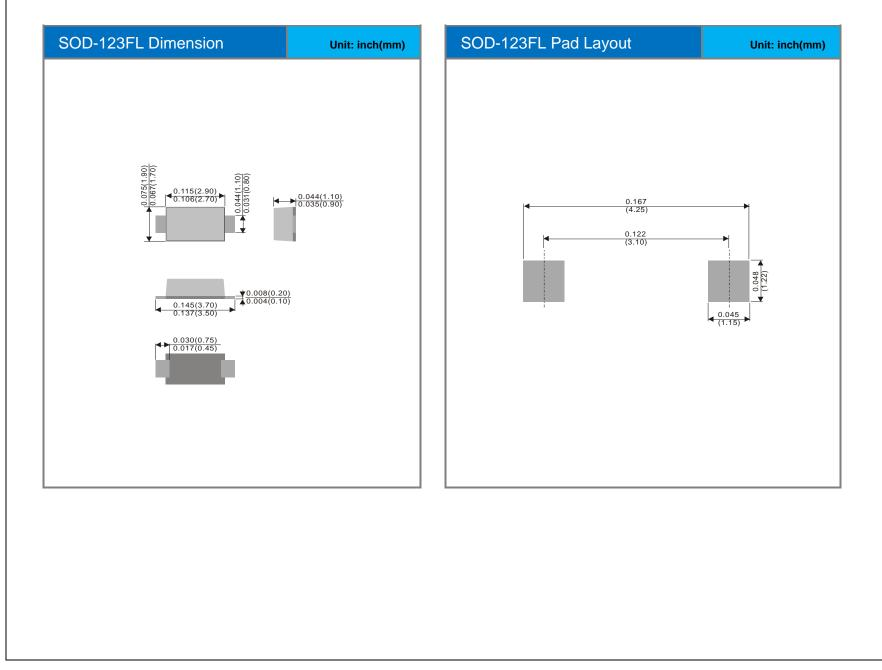




Product and Packing Information

Part No.	Package Type	Packing Type	Marking
SS2020FL-AU	SOD-123FL	3K pcs / 7" reel	GM
SS2030FL-AU	SOD-123FL	3K pcs / 7" reel	GN
SS2040FL-AU	SOD-123FL	3K pcs / 7" reel	GP

Packaging Information & Mounting Pad Layout





Disclaimer

- Reproducing and modifying information of the document is prohibited without permission from Panjit International Inc..
- Panjit International Inc. reserves the rights to make changes of the content herein the document anytime without notification. Please refer to our website for the latest document.
- Panjit International Inc. disclaims any and all liability arising out of the application or use of any product including damages incidentally and consequentially occurred.
- Panjit International Inc. does not assume any and all implied warranties, including warranties of fitness for particular purpose, noninfringement and merchantability.
- Applications shown on the herein document are examples of standard use and operation. Customers are responsible in comprehending the suitable use in particular applications. Panjit International Inc. makes no representation or warranty that such applications will be suitable for the specified use without further testing or modification.
- The products shown herein are not designed and authorized for equipments requiring high level of reliability or relating to human life and for any applications concerning life-saving or life-sustaining, such as medical instruments, transportation equipment, aerospace machinery et cetera. Customers using or selling these products for use in such applications do so at their own risk and agree to fully indemnify Panjit International Inc. for any damages resulting from such improper use or sale.
- Since Panjit uses lot number as the tracking base, please provide the lot number for tracking when complaining.