

NPN Low Vce(sat) Transistor

Voltage

100V

Current

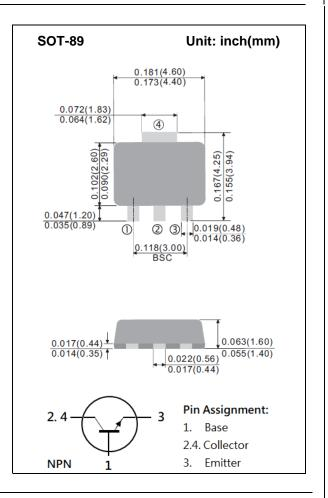
1A

Features

- Silicon NPN epitaxial type
- Low Vce(sat) 0.35V(max)@lc/lb= 500mA / 50mA
- · High collector current capability
- Excellent DC current gain characteristics
- Lead free in compliance with EU RoHS 2.0
- Green molding compound as per IEC61249 Standard
- PNP complement: PBHV9110DH

Mechanical Data

- Case: SOT-89 Package
- Terminals : Solderable per MIL-STD-750, Method 2026
- Approx. Weight: 0.002 ounces, 0.057 grams
- Marking: 811D



Maximum Ratings and Thermal Characteristics (T_A=25°C unless otherwise noted)

PARAMETER	SYMBOL	LIMIT	UNITS
Collector-Base Voltage	V _{CBO}	120	V
Collector-Emitter Voltage	V _{CEO}	100	V
Emitter-Base Voltage	V _{EBO}	6	V
Collector Current (DC)	lc	1	Α
Collector Current (Pulse)	I _{CP}	3	Α
Power Dissipation	P _D	1.4	W
Junction Temperature	TJ	150	°C
Operating Junction and Storage Temperature Range	T _J ,T _{STG}	-55~150	°C
Thermal Resistance from Junction to Ambient (Note)	R _{θJA}	89	°C/W

Note: Mounted on FR4 PCB at 1 inch square copper pad.



Electrical Characteristics (T_A=25°C unless otherwise noted)

PARAMETER	SYMBOL	TEST CONDITION	MIN.	TYP.	MAX.	UNITS	
OFF Characteristics							
Collector-Emitter Breakdown Voltage	BV _{CEO} I _C = 10mA, I _B = 0A		100	-	-	V	
Collector-Base Breakdown Voltage	ВУсво	Ic= 0.1mA, I _E = 0A	120	-	-	V	
Emitter-Base Breakdown Voltage	BV _{EBO}	I _E = 0.1mA, I _C = 0A	6	-	-	V	
Collector Cutoff Current	Ісво	V _{CB} = 120V, I _E = 0A	-	-	500	nA	
Emitter Cutoff Current	I _{EBO}	V _{EB} = 6V, I _C = 0A	-	-	500	nA	
ON characteristics							
DC Current Gain (Note1)	hfE	V _{CE} = 2V, I _C = 150mA	140	-	330	-	
		V _{CE} = 5V, I _C = 500mA	100	-	300		
		V _{CE} = 5V, I _C = 1A	40	-	-		
Collector-Emitter Saturation Voltage (Note1)	Vce(sat)	Ic= 0.1A, I _B = 10mA	-	38	120		
		Ic= 0.5A, I _B = 50mA	-	117	350	mV	
		I _C = 1A, I _B = 0.1A	-	220	450		
Base-Emitter Saturation voltage	.,	Ic= 0.1A, I _B = 10mA	-	-	1.0		
(Note1)	V _{BE(SAT)}	I _C = 0.5A, I _B = 50mA	-	-	1.1	V	
Transition Frequency	f⊤	V _{CE} = 5V, I _E = -50mA	100	-	-	MHz	
Collector Output Capacitance	Сов	V _{CB} = 10V, I _E = 0A, f=1MHz	-	-	10	pF	

Note: 1. Pulse width<a>300us, Duty cycle<a>2%



TYPICAL CHARACTERISTIC CURVES

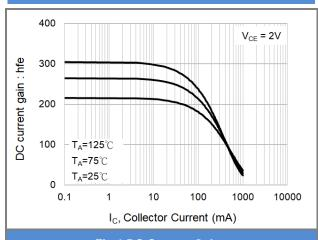


Fig.1 DC Current Gain

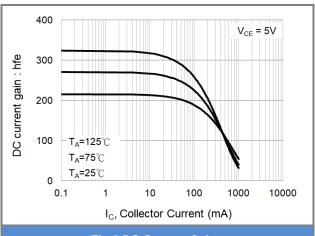


Fig.2 DC Current Gain

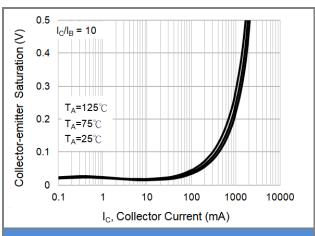


Fig.3 Collector-Emitter Saturation Voltage

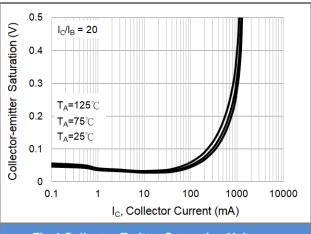
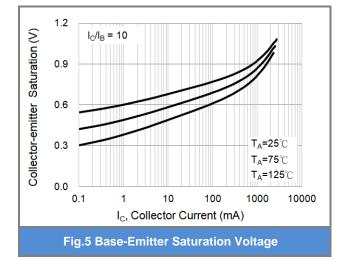
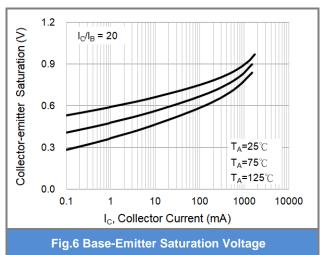


Fig.4 Collector-Emitter Saturation Voltage





February 15,2019 PBHV8110DH-REV.00S Page 3



TYPICAL CHARACTERISTIC CURVES

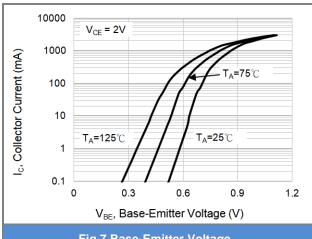
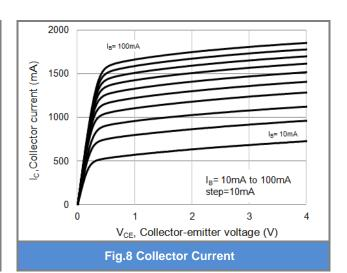


Fig.7 Base-Emitter Voltage



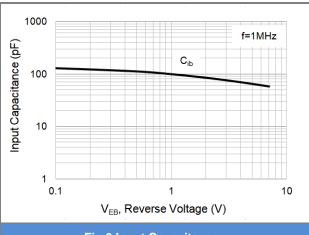
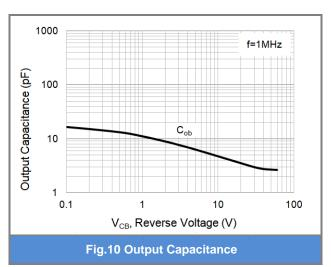
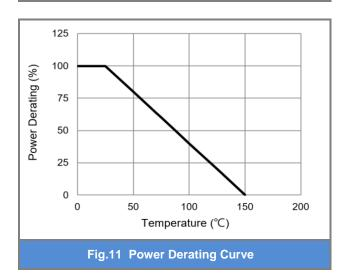


Fig.9 Input Capacitance





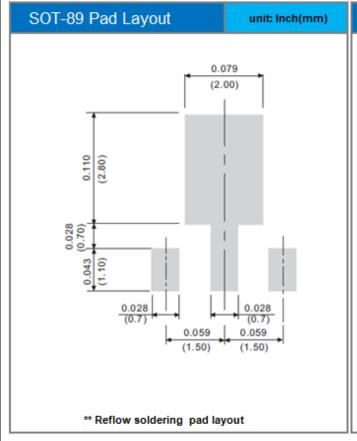
February 15,2019 PBHV8110DH-REV.00S Page 4

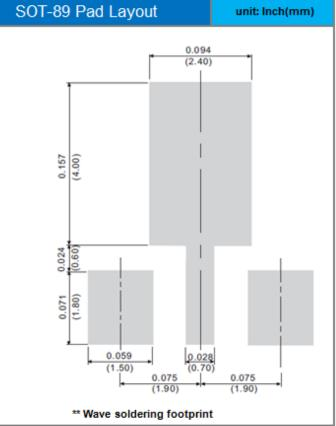


Product and Packing Information

Part No.	Package Type	Packing Type	Marking	
PBHV8110DH	SOT-89	1k pcs / 7" reel	811D	

Mounting Pad Layout





February 15,2019 PBHV8110DH-REV.00S Page 5



Disclaimer

- Reproducing and modifying information of the document is prohibited without permission from Panjit International Inc..
- Panjit International Inc. reserves the rights to make changes of the content herein the document anytime without notification. Please refer to our website for the latest document.
- Panjit International Inc. disclaims any and all liability arising out of the application or use of any product including damages incidentally and consequentially occurred.
- Panjit International Inc. does not assume any and all implied warranties, including warranties of fitness for particular purpose, non-infringement and merchantability.
- Applications shown on the herein document are examples of standard use and operation. Customers are
 responsible in comprehending the suitable use in particular applications. Panjit International Inc. makes no
 representation or warranty that such applications will be suitable for the specified use without further testing or
 modification.
- The products shown herein are not designed and authorized for equipments requiring high level of reliability or relating to human life and for any applications concerning life-saving or life-sustaining, such as medical instruments, transportation equipment, aerospace machinery et cetera. Customers using or selling these products for use in such applications do so at their own risk and agree to fully indemnify Panjit International Inc. for any damages resulting from such improper use or sale.
- Since Panjit uses lot number as the tracking base, please provide the lot number for tracking when complaining.

February 15,2019 PBHV8110DH-REV.00S Page 6